

DIVISION OF THE DEPARTMENT OF FINANCE

TREASURER

Excellent and responsive fiscal leadership.

Roy Given, CPA DIRECTOR

Karen Shaw INVESTMENT OFFICER

Marin County Civic Center 3501 Civic Center Drive . Suite 209 PO Box 4220 San Rafael, CA 94913-4220 415 473 6143 T 415 473 3741 F CRS Dial 711 www.marincounty.org/treas

April 22, 2014

Kathrin Sears, President Board of Supervisors County of Marin 3501 Civic Center Dr. #329 San Rafael, CA 94903

MARIN COUNTY

BOARD OF SUPERVISORS

Mary Jane Burke Superintendent of Schools Marin County Office of Education MCERA

Marin County Schools, Special Districts, and

P. O. Box 4925 San Rafael, CA 94913

MONTHLY REPORT OF COUNTY, SCHOOLS AND DISTRICT INVESTMENTS RE: as of March 31, 2014.

Dear Investment Fund Participants:

The attached Monthly Report of County, Schools and District investments is provided for your review.

- The investments were made pursuant to Government Code Sections 53601, 53635 and comply with the County Treasurer's Statement of Investment Policy. The investment policy provides for:
 - Preservation of capital through high quality investments;
 - Maintenance of sufficient liquidity to meet participant operating needs; and
 - A rate of return consistent with the above objectives.
- Maturities are scheduled to meet participant expenditure requirements for the next six months.
- Attached spreadsheets identify investment type, issuer, maturity date, amount invested and fair market value for each security held. Fair market values were determined by Wells Fargo Institutional Trust Services on all securities except for investments in the Local Agency Investment Fund which was valued at face value by us. Adjustments have been made for premiums, discounts and accrued interest on discount securities to make the book value and fair market value more comparable.

I trust you find this report informative. Should you have any questions do not hesitate to call me.

Respectfully submitted,

Roy Given


Director of Finance

Matthew Hymel, County Administrator cc:

Marin County Treasury Oversight Committee

Requests for accommodations may be made by calling (415) 473-4381 (Voice/TTY), 711 for California Relay Service or by e-mail at disabilityaccess@marincounty.org. Copies of documents are available in alternative formats, upon request.

C.A-5



12:01 pm

04/08/2014

TREASURER DIVISION - DEPARTMENT OF FINANCE REPORT OF INVESTMENTS - OPERATING FUNDS COUNTY OF MARIN, SCHOOLS & SPECIAL DISTRICTS

March 31, 2014

Page 1

						•					
INVESTMENT#	TYPE	FACE VALUE	STATED RATE	MATURITY DATE	PURCHASE DATE	BOOK VALUE	YTM 360 DAYS	YTM 365 DAYS	DESCRIPTION	MARKET VALUE	
142	LA1	236,112.80	2.967	11	11	236,112.80	0.232	0.236	Local Agency Investment Fund	236,112.80	
3490	LA2	0.00	5.170	11	11	0.00	0.000	0.001	MM-DREYFUS	0.00	
9149	LA2	10,002,922.54	0.040	11	11	10,002,922.54	0.009	0.010	MM-FIDELITY Institutional Gov	10,002,922.54	
4366	LA2	0.00	4.930	11	11	0.00	0.009	0.010	NATIONS Treasury Reserves	0.00	
2246	LA2	10,000,778.30	4.760	11	11	10,000,778.30	0.009	0.010	MM-WELLS FARGO Institutional G	10,000,778.30	
10585	FAD	18,500,000.00	0.070	04/15/2014	12/04/2013	18,495,251.67	0.070	0.070	Federal Home Loan Discount	18,499,815.00	
10586	FAD	7,500,000.00	0.070	04/15/2014	12/05/2013	7,498,089.58	0.070	0.070	Federal Home Loan Discount	7,499,925.00	
10594	FAD	19.100.000.00	0.080	04/15/2014	12/09/2013	19,094,609.56	0.080	0.081	Federal Home Loan Discount	19,099,809.00	
10595	FAD	10,000,000.00	0.075	04/15/2014	12/10/2013	9,997,375.00	0.075	0.076	Federal Home Loan Discount	9,999,900.00	
10566	FAD	10,000,000.00	0.090	04/15/2014	11/19/2013	9,996,325.00	0.090	0.091	Fed Home Ln Mtg Corp Disc	9,999,900.00	
10570	FAD	2,300,000.00	0.090	04/15/2014	11/21/2013	2,299,166.25	0.090	0.091	Fed Home Ln Mtg Corp Disc	2,299,977.00	
	FAD	4,000,000.00	0.090	04/16/2014	11/21/2013	3,998,540.00	0.090	0.091	Federal Home Loan Discount	3,999,960.00	
10569	FAD	4,600,000.00	0.080	04/17/2014	12/02/2013	4,598,609.78	0.080	0.081	Federal Home Loan Discount	4,599,954.00	
10582		3.000,000.00	0.080	04/17/2014		2,999,193.33	0.080	0.081	Fed Natl Mtg Assoc Disc	2,999,970.00	
10615	FAD	essand reserve at a property	0.095			2.815,907.24	0.095	0.096	Fed Home Ln Mtg Corp Disc	2,816,943.66	
10574	FAD	2,817,000.00				3,098,797.46	0.095	0.096	Fed Home Ln Mtg Corp Disc	3,099,938.00	
10578	FAD	3,100,000.00					0.090	0.091	Federal Home Loan Discount	4,999,900.00	
10573	FAD	5,000,000.00	0.090			4,998,137.50		0.081	Federal Home Loan Discount	3,999,920.00	
10583	FAD	4,000,000.00	0.080			3,998,728.89	0.080			8,599,828.00	
10580	FAD	8,600,000.00	0.000	04/25/2014		8,597,330.42	0.075	0.076		4,999,900.00	
10576	FAD	5,000,000.00	0.095	04/28/2014	11/26/2013	4,997,981.25	0.095	0.096	8	2,999,940.00	11
10596	FAD	3,000,000.00	0.075	04/29/2014	12/10/2013	2,999,125.00	0.075	0.076			
10572	FAD	11,500,000.00	0.090	04/30/2014	11/22/2013	11,495,428.75	0.090	0.091	Federal Home Loan Discount	11,499,770.00	. *

INVESTMEN	T# TYPE	FACE VALUE	STATED RATE	MATURITY DATE	PURCHASE DATE	BOOK VALUE	YTM 360 DAYS	YTM 365 DAYS	DESCRIPTION	MARKET VALUE
10575	FAD	10,905,000.00	0.090	04/30/2014	11/25/2013	10,900,747.05	0.090	0.091	Federal Home Loan Discount	10,904,781.90
10577	FAD	1,900,000.00	0.090	05/01/2014	11/26/2013	1,899,259.00	0.090	0.091	Fed Natl Mtg Assoc Disc	1,899,943.00
10703	FAD	9,523,000.00	0.050	05/02/2014	03/26/2014	9,522,510.62	0.050	0.050	Federal Home Loan Discount	9,522,714.31
10616	FAD	5,810,000.00	0.110	05/02/2014	12/17/2013	5,807,585.62	0.110	0.111	Fed Home Ln Mtg Corp Disc	5,809,825.70
10608	FAD	4,000,000.00	0.115	05/05/2014	12/13/2013	3,998,172.78	0.115	0.116	Fed Home Ln Mlg Corp Disc	3,999,880.00
10609	FAD	4,000,000.00	0.115	05/06/2014	12/13/2013	3,998,160.00	0.115	0.116	Fed Home Ln Mtg Corp Disc	3,999,880.00
10621	FAD	3,500,000.00	0.090	05/08/2014	12/24/2013	3,498,818.75	0.090	0.091	Federal Home Loan Discount	3,499,895.00
10600	FAD	10,000,000.00	0.080	05/09/2014	12/11/2013	9,996,688.89	0.080	0.081	Federal Home Loan Discount	9,999,700.00
10622	FAD	3,500,000.00	0.090	05/13/2014	12/24/2013	3,498,775.00	0.090	0.091	Federal Home Loan Discount	3,499,860.00
10599	. FAD	4,000,000.00	0.110	05/14/2014	12/11/2013	3,998,117.78	0.110	0.111	Federal Home Loan Discount	3,999,840.00
10629	FAD	5,000,000.00	0.080	05/15/2014	12/27/2013	4,998,455.55	0.080	0.081	Federal Home Loan Discount	4,999,800.00
10607	FAD	3,000,000.00	0.110	05/16/2014	12/13/2013	2,998,588.33	0.110.	0.111	Fed Home Ln Mtg Corp Disc	2,999,880.00
10601	FAD	15,000,000.00	0.100	05/19/2014	12/11/2013	14,993,375.00	0.100	0.101	Federal Home Loan Discount	14,999,400.00
10623	FAD	6,000,000.00	0.095	05/20/2014	12/26/2013	5,997,704.17	0.095	0.096	Federal Home Loan Discount	5,999,760.00
10624	FAD	5,000,000.00	0.000	05/21/2014	12/27/2013	4,997,986.11	0.100	0.101	Federal Home Loan Discount	4,999,800.00
10597	FAD	8,500,000.00	0.100	05/23/2014	12/10/2013	8,496,127.78	0.100	0.101	Fed Natl Mtg Assoc Disc	8,499,660.00
10603	FAD	8,850,000.00	0.120	05/27/2014	12/12/2013	8,845,103.00	0.120	0.121	Fed Home Ln Mtg Corp Disc	8,849,557.50
10611	FAD	5,000,000.00	0.110	05/28/2014	12/16/2013	4,997,509.72	0.110	0.111	Federal Home Loan Discount	4,999,750.00
10612	FAD	5,000,000.00	0.090	05/29/2014	12/16/2013	4,997,950.00	. 0.090	0.091	Fed Natl Mtg Assoc Disc	4,999,750.00
10604	FAD	20,000,000.00	0.080.	05/30/2014	12/12/2013	19,992,488.89	0.080	0.081	Federal Home Loan Discount	19,999,000.00
10613	FAD	5,000,000.00	0.090	05/30/2014	12/16/2013	4,997,937.50	0.090	0.091	Fed Natl Mtg Assoc Disc	4,999,750.00
10631	FAD	4,000,000.00	0.090	06/02/2014	12/30/2013	3,998,460.00	0.090	0.091	Federal Home Loan Discount	3,999,800.00
10632	FAD	4,600,000.00	0.090	06/03/2014	12/30/2013	4,598,217.50	0.090	0.091	Federal Home Loan Discount	4,599,770.00
10628	FAD	5,000,000.00	0.120	06/04/2014	12/27/2013	4,997,350.00	0.120	0.121	Fed Home Ln Mtg Corp Disc	4,999,750.00
10635	FAD	3,000,000.00	0.060	06/05/2014	01/02/2014	2,999,230.00	0.060	0.060	Federal Home Loan Discount	2,999,850.00
10591	FAD	5,000,000.00	0.130	06/06/2014	12/06/2013	4,996,713.89	0.130	0.131	Federal Home Loan Discount	4,999,700.00
10641	FAD	5,000,000.00	0.060	06/09/2014	01/07/2014	4,998,72,5.00	0.060	0.060	Federal Home Loan Discount	4,999,700.00
04/08/2014	12:01 pm									

04/08/2014

12:01 pm

INVESTMENT#	TYPE	FACE VALUE	STATED RATE	MATURITY DATE	PURCHASE DATE	BOOK VALUE	YTM 360 DAYS	YTM 365 DAYS	DESCRIPTION	MARKET VALUE
10636	FAD	3,400,000.00	0.080	06/10/2014	01/03/2014	3,398,806.22	0.080	0.081	Fed Home Ln Mtg Corp Disc	3,399,796.00
10637	FAD	4,000,000.00	0.080	06/11/2014	01/03/2014	3,998,586.67	0.080	0.081	Fed Home Ln Mtg Corp Disc	3,999,760.00
10638	FAD	4,000,000.00	0.080	06/12/2014	01/03/2014	3,998,577.78	0.080	0.081	Fed Home Ln Mtg Corp Disc	3,999,760.00
10642	FAD	10,200,000.00	0.090	06/13/2014	01/08/2014	10,196,022.00	0.090	0.091	Federal Home Loan Discount	10,199,388.00
10644	FAD	8,283,000.00	0.060	06/17/2014	01/09/2014	8,280,805.01	0.060	0.060	Federal Home Loan Discount	8,282,503.02
10645	FAD	4,300,000.00	0.050	06/17/2014	01/10/2014	4,299,056.39	0.050	0.050	Federal Home Loan Discount	4,299,742.00
10627	FAD	5,000,000.00	0.115	06/18/2014	12/27/2013	4,997,236.81	0.115	0.116	Federal Home Loan Discount	4,999,650.00
10650	FAD	7,200,000.00	0.065	06/20/2014	01/24/2014	7,198,089.00	0.065	0.065	Federal Home Loan Discount	7,199,496.00
10614	FAD	7,000,000.00	0.105	06/23/2014	12/16/2013	6,996,141.25	0.106	0.107	Federal Home Loan Discount	6,999,510.00
10618	FAD	3,500,000.00	0.105	06/24/2014	12/19/2013	3,498,091.04	0.106	0.107	Federal Home Loan Discount	3,499,755:00
10619	FAD	3,500,000.00	0.000	06/25/2014	12/19/2013	3,498,080.83	0.106	0.107	Federal Home Loan Discount	3,499,755.00
10592	FAD	20,000,000.00	0.100	06/26/2014	12/06/2013	19,988,777.78	0.101	0.102	Fed Natl Mtg Assoc Disc	19,998,600.00
10593	FAD	9,100,000.00	0.100	06/27/2014	12/06/2013	9,094,868.61	0.101	0.102	Fed Natl Mtg Assoc Disc	9,099,363.00
10662	FAD	4,000,000.00	0.100	06/30/2014	02/10/2014	3,998,444.44	0.100	0.101	Fed Natl Mtg Assoc Disc	3,999,680.00
10670	FAD	3,250,000.00	0.040	07/01/2014	02/19/2014	3,249,523.33	0.040	0.040	Federal Home Loan Discount	3,249,675.00
10633	FAD	3,500,000.00	0.117	07/02/2014	12/31/2013	3,497,918.38	0.117	0.119	Fed Natl Mtg Assoc Disc	3,499,650.00
10680	FAD	3,800,000.00	0.040	07/03/2014	03/05/2014	3,799,493.33	0.040	0.040	Federal Home Loan Discount	3,799,620.00
10679	FAD	4,000,000.00	0.040	07/03/2014	03/04/2014	3,999,462.22	0.040	0.040	Fed Natl Mtg Assoc Disc	3,999,600.00
10654	FAD	2,500,000.00	0.080	07/08/2014	01/28/2014	2,499,105.56	0.080	0.081	Fed Home Ln Mtg Corp Disc	2,499,725.00
10663	FAD	3,300,000.00	0.100	07/09/2014	02/12/2014	3,298,652.50	0.100	0.101	Federal Home Loan Discount	3,299,637.00
10664	FAD	4,300,000.00	0.070	07/09/2014	02/12/2014	4,298,770.92	0.070	0.070	Fed Natl Mtg Assoc Disc	4,299,527.00
10672	FAD	3,300,000.00	0.050	07/10/2014	02/20/2014	3,299,358.33	0.050	0.050	Fed Natl Mtg Assoc Disc	3,299,637.00
10648	FAD	5,525,000.00	0.085	07/11/2014	01/15/2014	5,522,691.01	0.085	0.086	Federal Home Loan Discount	5,524,392.25
10651	FAD	5,000,000.00	0.000	07/14/2014	01/27/2014	4,998,133.33	0.080	0.081	Fed Home Ln Mtg Corp Disc	4,999,400.00
10669	FAD	4,800,000.00	0.050	07/15/2014	02/18/2014	4,799,020.00	0.050	0.050	Fed Natl Mtg Assoc Disc	4,799,424.00
10652	FAD	3,200,000.00	0.000	07/16/2014	01/27/2014	3,198,715.56	0.085	0.086	Federal Home Loan Discount	3,199,616.00
10667	FAD	5,000,000.00	0.090	07/17/2014	02/14/2014	4,998,087.50	0.090	0.091	Federal Home Loan Discount	4,999,400.00
		+		,					-	


INVESTMENT #	TYPE	FACE VALUE	STATED RATE	MATURITY DATE	PURCHASE DATE	BOOK VALUE	YTM 360 DAYS	YTM 365 DAYS	DESCRIPTION	MARKET VALUE	
10673	FAD	5,500,000.00	0.085	07/18/2014	02/24/2014	5,498,130.00	0.085	0.086	Federal Home Loan Discount	5,499,340.00	2
10678	FAD	2,800,000.00	0.075	07/18/2014	03/03/2014	2,799,200.83	0.075	0.076	Federal Home Loan Discount	2,799,664.00	
10682	FAD	6,000,000.00	0.055	07/21/2014	03/10/2014	5,998,780.83	0.055	0.055	Federal Home Loan Discount	5,999,280.00	
10671	FAD	2,500,000.00	0.050	07/22/2014	02/19/2014	2,499,468.75	0.050	0.050	Fed Natl Mtg Assoc Disc	2,499,700.00	
10661	FAD	3,000,000.00	0.000	07/23/2014	02/07/2014	2,998,478.33	0.110	0.111	Federal Home Loan Discount	2,999,610.00	
10674	FAD	3,200,000.00	0.084	07/23/2014	02/25/2014	3,198,881.79	0.085	0.086	Federal Home Loan Discount	3,199,584.00	
10634	FAD	3,300,000.00	0.080	07/25/2014	12/31/2013	3,298,489.33	0.080	0.081	Federal Home Loan Discount	3,299,571.00	
10681	FAD	3,000,000.00	0.000	07/29/2014	03/06/2014	2,999,033.33	0.080	0:081	Federal Home Loan Discount	2,999,610.00	•
10677	FAD	3,400,000.00	0.040	07/29/2014	02/27/2014	3,399,425.78	0.040	0.040	Fed Natl Mtg Assoc Disc	3,399,558.00	
10656	FAD	8,000,000.00	0.000	07/30/2014	01/29/2014	7,995,955.56	0.100	0.101	Federal Home Loan Discount	7,998,960.00	
10659	FAD	13,900,000.00	0.000	07/30/2014	01/30/2014	13,893,011.39	0.100	0.101	Federal Home Loan Discount	13,898,193.00	
10666	FAD	3,770,000.00	0.110	07/30/2014	02/13/2014	3,768,076.25	0.110	0.111	Federal Home Loan Discount	3,769,509.90	
10668	FAD	12,000,000.00	0.100	07/30/2014	02/18/2014	11,994,600.00	0.100	0.101	Federal Home Loan Discount	11,998,440.00	
10683	FAD	6,000,000.00	0.000	07/31/2014	03/11/2014	5,998,698.33	0.055	0.055	Federal Home Loan Discount	5,999,220.00	
10686	FAD	3,000,000.00	0.060	07/31/2014	03/14/2014	2,999,305.00	0.060	0.060	Federal Home Loan Discount	2,999,610.00	
10688	FAD	8,000,000.00	0.055	08/01/2014	03/18/2014	7,998,337.78	0.055	0.055	Federal Home Loan Discount	7,998,640.00	
10689	FAD	5,000,000.00	0.055	08/04/2014	03/18/2014	4,998,938.19	0.055	0.055	Federal Home Loan Discount	4,999,150.00	
10693	FAD	3,000,000.00	0.060	08/05/2014	03/20/2014	2,999,310.00	0.060	0.060	Fed Natl Mtg Assoc Disc	2,999,460.00	
10694	FAD	3,500,000.00	0.060	08/06/2014	03/20/2014	3,499,189.17	0.060	0.060	Fed Natl Mtg Assoc Disc	3,499,370.00	
10695	FAD	5,000,000.00	0.060	08/07/2014	03/21/2014	4,998,841.67	0.060	0.060	Fed Natl Mtg Assoc Disc	4,999,100.00	
10697	FAD	3,600,000.00	0.060	08/08/2014	03/24/2014	3,599,178.00	0.060	0.060	Fed Natl Mtg Assoc Disc	3,599,352.00	
10701	FAD	4,000,000.00	0.060	08/11/2014	03/26/2014	3,999,080.00	0.060	0.060	Fed Natl Mtg Assoc Disc	3,999,280.00	
10702	FAD	4,000,000.00	0.060	08/12/2014	03/26/2014	3,999,073.33	0.060	0.060	Fed Natl Mtg Assoc Disc	3,999,240.00	
10691	FAD	11,000,000.00	0.060	08/15/2014	03/19/2014	10,997,268.33	0.060	0.060	Fed Natl Mtg Assoc Disc	10,997,910.00	
10696	FAD	4,400,000.00	0.080	08/18/2014	03/24/2014	4,398,562.67	0.080	0.081	Fed Home Ln Mtg Corp Disc	4,399,164.00	
10699	FAD	4,000,000.00	0.060	08/19/2014	03/25/2014	3,999,020.00	0.060	0.060	Fed Natl Mtg Assoc Disc	3,999,240.00	
10698	FAD	5,000,000.00	0.070	08/21/2014	03/25/2014	4,998,551.39	0.070	0.070	Fed Home Ln Mtg Corp Disc	4,999,000.00	
04/08/2014	12:01 pm										

04/08/2014

12:01 pm

INVESTMENT	# TYPE	FACE VALUE	STATED RATE	MATURITY DATE	PURCHASE DATE	BOOK VALUE	YTM 360 DAYS	YTM 365 DAYS	DESCRIPTION	MARĶETVALUE
10700	FAD	4,000,000.00	0.060	08/22/2014	03/25/2014	3,999,000.00	0.060	0.060	Fed Natl Mtg Assoc Disc	3,999,200.00
10707	FAD	3,900,000.00	0.060	08/28/2014	03/27/2014	3,898,999.00	0.060	0.060	Fed Natl Mtg Assoc Disc	3,899,181.00
10685	FAD	10,700,000.00	0.090	08/29/2014	03/13/2014	10,695,479.25	0.090	0.091	Federal Home Loan Discount	10,697,753.00
10706	FAD	6,000,000.00	0.060	08/29/2014	03/27/2014	5,998,450.00	0.060	0.060	Fed Natl Mtg Assoc Disc	5,998,740.00
10708	FAD	5,000,000.00	0.080	09/24/2014	03/28/2014	4,998,000.00	0.080	0.081	Fed Natl Mtg Assoc Disc	4,998,800.00
10709	FAD	4,000,000.00	0.085	09/26/2014	03/28/2014	3,998,281.11	0.085	0.086	Federal Home Loan Discount	3,999,000.00
10675	FAC	5,000,000.00	0.210	02/26/2015	02/26/2014	5,000,000.00	0.207	0.210	Federal Home Loan Bank	5,001,150.00
10333	FAC	5,000,000.00	0.420	09/18/2015	03/18/2013	5,000,000.00	0.414	0.420	Fed Home Ln Mtg Corp	5,006,250.00
10551	FAC	5,000,000.00	0.400	11/12/2015	11/12/2013	5,000,000.00	0.394	0.400	Fed Home Ln Mtg Corp	5,000,500.00
10598	FAC	5,000,000.00	0.400	12/11/2015	12/11/2013	5,000,000.00	0.394	0.400	Fed Home Ln Mtg Corp	4,999,850.00
10255	MC1	184,000.00	3.500	12/19/2015	12/19/2012	184,000.00	3.452	3.500	Town of Ross	184,000.00
10653	FAC	5,000,000.00	0.450	01/28/2016	01/28/2014	5,000,000.00	0.443	0.450	Fed Home Ln Mtg Corp	5,002,350.00
10655	FAC	5,000,000.00	0.500	01/29/2016	01/29/2014	5,000,000.00	0.493	0.500	Fed Home Ln Mtg Corp	5,001,500.00
10676	FAC	5,000,000.00	0.450	02/26/2016	02/27/2014	5,000,000.00	0.443	0.450	Federal Home Loan Bank	4,987,900.00
10432	FAC	5,000,000.00	0.520	05/27/2016	05/30/2013	5,000,000,00	0.512	0.520	Fed Natl Mtg Assoc	4,993,950.00
10434	FAC	5,000,000.00	0.550	06/03/2016	06/03/2013	5,000,000.00	0.542	0.550	Federal Home Loan Bank	4,984,050.00
10692	FAC	.5,000,000.00	0.530	06/20/2016	03/20/2014	5,000,000.00	0.522	0.530	Federal Home Loan Bank	4,985,200.00
10445	FAC	5,000,000.00	0.570	06/20/2016	06/20/2013	5,000,000.00	0.562	0.570	Fed Home Ln Mtg Corp	4,992,400.00
10620	FAC	5,000,000.00	0.500	06/20/2016	12/20/2013	5,000,000.00	0,493	0.500	Fed Home Ln Mtg Corp	4,993,400.00
10640	FAC	5,000,000.00	0.600	07/07/2016	01/07/2014	5,000,000.00	0.591	0.600	Fed Home Ln Mtg Corp	5,000,900.00
10587	FAC	5,000,000.00	0.250	09/06/2016	12/06/2013	5,000,000.00	0.810	0.822	Fed Home Ln Mtg Corp	5,000,550.00
10704	FAC	5,000,000.00	0.700	09/27/2016	03/27/2014	5,000,000.00	0.690	0.700	Federal Home Loan Bank	4,985,900.00
10547	FAC	5,000,000.00	0.800	11/07/2016	11/07/2013	5,000,000.00	0.789	0.800	Fed Home Ln Mtg Corp	5,000,650.00
10556	FAC	5,000,000.00	0.750	11/14/2016	11/14/2013	5,000,000.00	0.739	0.750	Fed Natl Mtg Assoc	4,992,550.00
10571	FAC	5,000,000.00	0.800	11/22/2016	11/22/2013	5,000,000.00	0.789	0.800	Fed Natl Mtg Assoc	4,993,550.00
10684	FAC	5,000,000.00	0.750	12/12/2016	03/12/2014	5,000,000.00	0.739	0.750	Fed Home Ln Mtg Corp	4,981,800.00
10605	FAC	5,000,000.00	0.750	12/13/2016	12/13/2013	5,000,000.00	0.739	0.750	Fed Home Ln Mtg Corp	4,987,450.00
0.4/0.0/204.4	42:04									a m

INVESTMENT	# TYPE	FACE VALUE	STATED RATE	MATURITY DATE	PURCHASE DATE	BOOK VALUE	YTM 360 DAYS	YTM 365 DAYS	DESCRIPTION	MARKET VALUE	
10610	FAC	5,000,000.00	0.750	12/16/2016	12/16/2013	5,000,000.00	0.739	0.750	Fed Home Ln Mtg Corp	4,983,350.00	
10690	FAC	5,000,000.00	0.650	12/19/2016	03/19/2014	4,998,500.00	0.652	0.661	Federal Home Loan Bank	4,980,400.00	
10617	FAC	5,000,000.00	0.500	12/19/2016	12/19/2013	5,000,000.00	0.795	0.806	Fed Home Ln Mtg Corp	4,989,500.00	
10256	MC1	178,000.00	3.560	12/19/2016	12/19/2012	178,000.00	3.511	3.560	Town of Ross	178,000.00	
10626	FAC	5,000,000.00	0.800	12/27/2016	12/27/2013	5,000,000.00	0.789	0.800	Fed Home Ln Mtg Corp	4,981,200.00	
10630	FAC	5,000,000.00	0.800	12/30/2016	12/30/2013	5,000,000.00	0.789	0.800	Fed Natl Mtg Assoc	4,984,850.00	
10646	FAC	5,000,000.00	0.830	01/13/2017	01/13/2014	5,000,000.00	0.818	0.830	Fed Home Ln Mtg Corp	4,995,150.00	
10649	FAC	5,000,000.00	1.000	01/23/2017	01/23/2014	5,000,000.00	0.986	1.000	Fed Home Ln Mtg Corp	5,002,700.00	
10657	FAC	5,000,000.00	0.500	01/30/2017	01/30/2014	5,000,000.00	0.493	0.500	Federal Home Loan Bank	4,983,300.00	
10658	FAC	5,000,000.00	0.900	01/30/2017	01/30/2014	5,000,000.00	0.887	0.900	Fed Home Ln Mtg Corp	5,000,250.00	
10665	FAC	5,000,000.00	1.000	02/13/2017	02/13/2014	5,000,000.00	0.986	1.000	Federal Home Loan Bank	4,994,850.00	
10705	FAC	5,000,000.00	0.450	03/27/2017	03/27/2014	5,000,000.00	0.990	1.004	Federal Home Loan Bank	4,976,100.00	
10579	FAC	5,000,000.00	0.875	03/27/2017	11/27/2013	5,000,000.00	0.863	0.875	Fed Natl Mtg Assoc	4,978,950.00	
10257	MC1	172,777.00	3.648	12/19/2017	12/19/2012	172,777.00	3.598	3.648	Town of Ross	172,777.00	
		791,307,590.64				791,086,056.44				791,000,878.88	,
AMORTIZAT OF PREMIU		32 Name (1975)				90.44			ACCRUED INTEREST DISCOUNT INVESTMENTS		
	2	791,307,590.64		e i i i		791,086,146.88				791,000,878.88	



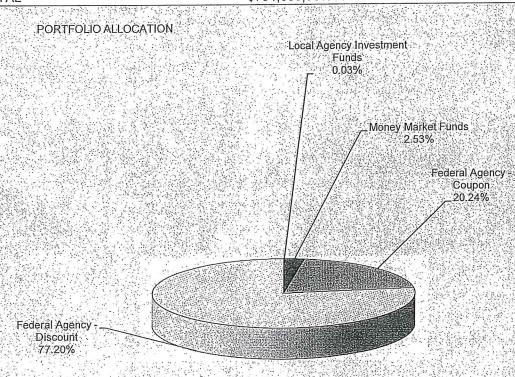
TREASURER DIVISION - DEPARTMENT OF FINANCE PORTFOLIO SUMMARY REPORT - OPERATING FUNDS COUNTY OF MARIN, SCHOOLS & SPECIAL DISTRICTS March 31, 2014

DESCRIPTION	ENDING BALANCE March 31, 2014	AVERAGE BALANCE March 31, 2014	WEIGHTED AVERAGE DAYS TO MATURITY	ANNUALIZED YIELD March 31, 2014	YIELD March 31, 2014
LOCAL AGENCY INVESTMENT FUNDS MONEY MARKET FUNDS FEDERAL AGENCY ISSUES - COUPON FEDERAL AGENCY ISSUES - DISCOUNT TREASURY SECURITIES - COUPON TREASURY SECURITIES - DISCOUNT MISC SECURITIES - COUPON	\$236,112.80 \$20,003,700.84 \$159,998,500.00 \$610,312,965.80	\$236,112.80 \$20,003,700.84 \$164,353,345.35 \$582,375,703.08	1 1 873 75 985	0.236 0.010 0.606 0.086	0.236 0.010 0.669 0.084 3.568
TOTALS & AVERAGES	\$791,086,056.44	\$767,503,639.07	235	0.198%	0.203%

The Local Agency Investment Funds is an open ended account and is not included in the total weighted days to maturity.

Treasurer Division - Department of Finance Portfolio Yield Report - Operating Funds County of Marin, Schools & Special Districts March 31, 2014

l e			
INVESTMENT HOLDINGS	BOOK VALUE	3/31/14	•
Local Agency Investment Funds	\$236,112.80	0.236%	
Money Market Funds	\$20,003,700.84	0.010%	
Federal Agency - Coupon	\$159,998,500.00	0.669%	
Federal Agency - Discount	\$610,312,965.80	0.084%	
Misc Coupon	\$534,777.00	3.568%	
TOTAL	\$791,086,056.44	0.203%	









March 31, 2014



INVESTME	NT# TYPE	FACE VALUE	MATURITY DATE	PURCHASE DATE	BOOK VALUE	YTM 360 DAYS	YTM 365 DAYS	DESCRIPTION	MARKET VALUE	
101	LA2	98,070.30	11	11	98,070.30	0.232	0.236	LOCAL AGENCY INVESTMENT FUND	98,070.30	
		98,070.30			98,070.30				98,070.30	

I KEASUKEK DIVISION - DEPARTMENT OF FINANCE

REPORT OF INVESTMENTS - NON-OPERATING FUNDS



March 31, 2014

Page 1

INVEST	MENT # TYPE	FACE VALUE	MATURITY DATE	PURCHASE DATE	BOOK VALUE	YTM 360 DAYS	YTM 365 DAYS	DESCRIPTION	MARKET VALUE	
687	LA1	0.00	11	11	0.00	5.181	5.253 LC	OCAL AGENCY INVESTMENT FUND	0.00	K
746	LA1	424,808.25	. 11	1.1	424,808.25	0.232	0.236 LC	DCAL AGENCY INVESTMENT FUND	424,808.25	
		424,808.25			424,808.25				424,808.25	
	TIZATION & ACCRE	MONTH INCOME.			-0-	9	ř			
		424,808.25			424,808.25				424,808.25	