

## Agenda

Analysis of Impediments (AI)
Assessment of Fair Housing (AFH)

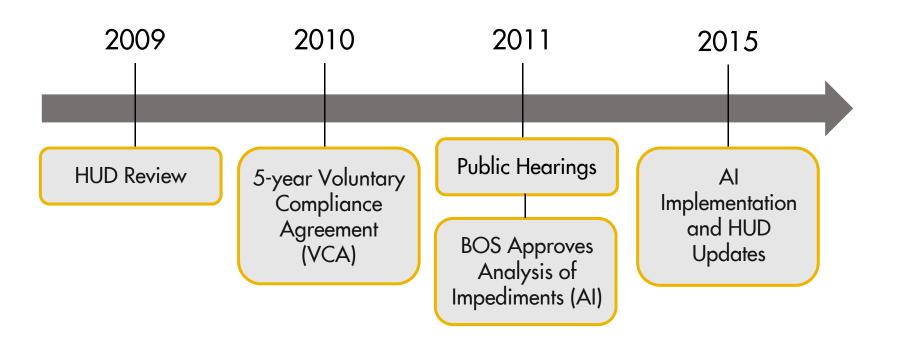
Fair Housing Assessment Phase II - Where You Live Matters

**Community Advisory Group and Steering Committees** 

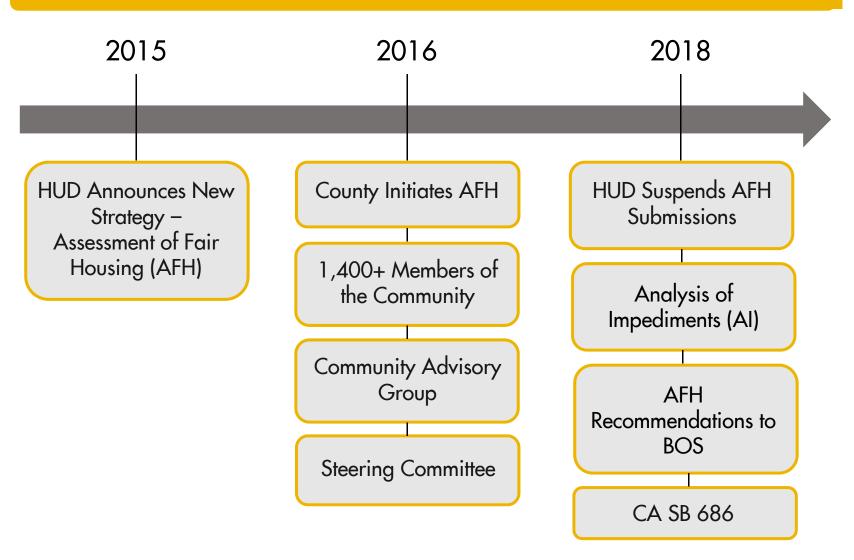
**Fair Housing Topics** 

Fair Housing Assessment Timeline

### Analysis of Impediments to Fair Housing (AI)



#### Fair Housing Assessment





# Fair Housing Assessment Phase II: Where You Live Matters



### Community Advisory Group and Steering Committees



## Disproportionate Access to Community Assets



Grocery Stores
and Retail
Businesses



Banking/Financial
Services



Internet Access



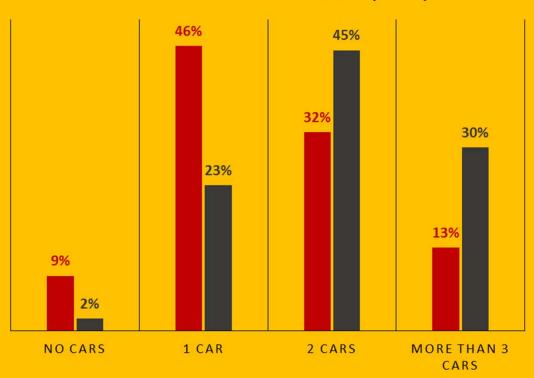
**Public Services** 

## **Grocery Stores**

	MARIN CITY (1)	WEST MARIN (6)	MILL VALLEY (7)	NOVATO (15)
West Marin 0% of stores accept WIC benefits.  The Canal Neighborhood Only 11% of Stores meet "Neighborhood Food Store Quality" standards.  Marin City ZERO grocery stores.	• Target	Central  Lagunitas Groceries and Deli  North Palace Market Inverness Store  South Bolinas Super Market Stinson Beach Market Bolinas People's Store	Good Earth Natural Foods Safeway (x2) Whole Foods (x2) Mill Valley Market	<ul> <li>Harvest Market</li> <li>Lucky's</li> <li>Safeway (x2)</li> <li>Grocery Outlet</li> <li>Trader Joe's</li> <li>Whole Foods</li> <li>Target</li> <li>Costco</li> <li>Novato Market</li> <li>Rojas Market</li> <li>Casa del Palmar</li> <li>Nuggets  Markets</li> <li>Alco's Famous  Market and Deli</li> <li>Saffron Grill and  Market</li> </ul>

## **Transportation**

## NUMBER OF CARS AVAILABLE BY HOUSING TENURE BY MARIN COUNTY (2016)



■ RENT ■ OWN

- Neighborhoods or populations that lack access to reliable, affordable transportation between where they live, work and shop
- Disparities in transportation costs and services

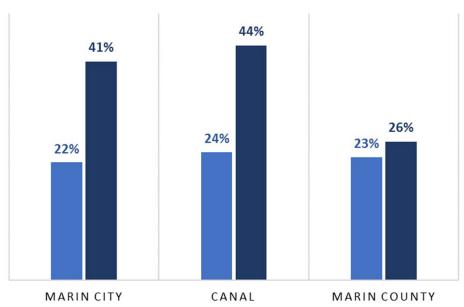
## **Healthy Neighborhoods**



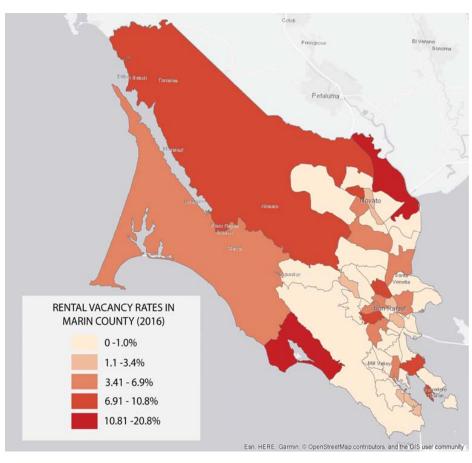
- Life expectancy and health outcomes
- Poverty
- Health insurance and healthy foods
- Public parks and open spaces

### **Housing Instability**

## RENT-BURDENED POPULATIONS IN MARIN COUNTY (2016)



- RENT-BURDENED (30-50% INCOME ON RENT)
- SEVERELY RENT-BURDENED (OVER 50% INCOME ON RENT)



## **Employment**



- Disparities in a person's ability to seek or gain employment based on:
  - Home address
  - Race/ethnicity
  - National origin
  - Disability
  - Family status

## **Wealth Inequality**

	Rent	Own	>
White (Non Hispanic)	31.0%	69.0%	
Black or African American	74.6%	25.4%	
Hispanic/Latino	70.7%	29.3%	
Asian	37.9%	62.1%	
		(2016)	


Finance college
educations

Fund retirements

Support children's home
ownership

Bequeath money

### **Education**



- Access to proficient schools
- Teachers of color
- Access to technology
- School-related policies
  - Drop-out
  - Suspension
  - Expulsion

## **High School Graduation**

Race	Graduation Rate	Enrollment Rate	Suspension Rate
White	94.2%	56.4%	38.8%
Asian	91.7%	5.1%	2.4%
Pacific Islander	90.9%	0.3%	0.7%
Filipino	90.0%	0.6%	0.8%
Native American	84.6%	0.4%	0.7%
Two or more	83.3%	4.3%	4.3%
African American	77.6%	2.1%	10.8%
Latino	75.1%	29.1%	39.8%

2016-17 Academic Year

## **Student Suspension- Comparison**

Race	San Rafael High School		Tamalpais High School		Sir Francis Drake High School	
	Enrollment %	Suspension %	Enrollment %	Suspension %	Enrollment %	Suspension %
African American	2.0%	2.7%	2.6%	26.5%	2.1%	27.8%
Latino	54.6%	76.4%	10.7%	17.7%	10.6%	27.8%
White	35.3%	18.2%	72.7%	44.1%	76.9%	44.4%

2016-17 Academic Year

#### Fair Housing Enforcement



- Working with Fair Housing Advocates of Northern California:
  - Complaints of violations of fair housing laws
  - Fair housing testing
  - Community education

